

# Washington State Institute for Public Policy

Benefit-Cost Results

# Computer-based substance use prevention programs Public Health & Prevention: Home- or Family-based

Benefit-cost estimates updated December 2023. Literature review updated December 2014.

Current estimates replace old estimates. Numbers will change over time as a result of model inputs and monetization methods.

The WSIPP benefit-cost analysis examines, on an apples-to-apples basis, the monetary value of programs or policies to determine whether the benefits from the program exceed its costs. WSIPP's research approach to identifying evidence-based programs and policies has three main steps. First, we determine "what works" (and what does not work) to improve outcomes using a statistical technique called meta-analysis. Second, we calculate whether the benefits of a program exceed its costs. Third, we estimate the risk of investing in a program by testing the sensitivity of our results. For more detail on our methods, see our Technical Documentation.

Program Description: Computer-based prevention programs use technology to deliver interactive materials to youth that are designed to teach about the dangers of drug and tobacco use, encourage resistance skills, and change attitudes towards substance use. These programs generally include quizzes, surveys, and feedback. They can be implemented in schools, at home, community centers, or primary care facilities. Project ASPIRE and Smoking Zine are two name-brand programs included in this review.

Benefit-Cost Summary Statistics Per Participant						
Benefits to:						
Taxpayers	\$737	Benefit to cost ratio	\$28.83			
Participants	\$1,288	Benefits minus costs	\$2,327			
Others	\$246	Chance the program will produce				
Indirect	\$139	benefits greater than the costs	64%			
Total benefits	\$2,411					
Net program cost	(\$84)					
Benefits minus cost	\$2,327					

The estimates shown are present value, life cycle benefits and costs. All dollars are expressed in the base year chosen for this analysis (2022). The chance the benefits exceed the costs are derived from a Monte Carlo risk analysis. The details on this, as well as the economic discount rates and other relevant parameters are described in our Technical Documentation.

Meta-Analysis of Program Effects											
Outcomes measured	Treatment age	No. of effect sizes	Treatment N	Adjusted effect sizes and standard errors used in the benefit-cost analysis					Unadjusted effect size (random effects		
				First time ES is estimated		Second time ES is estimated		model)			
				ES	SE	Age	ES	SE	Age	ES	p-value
Alcohol use before end of high school	15	1	270	-0.068	0.104	18	-0.068	0.104	18	-0.068	0.513
Smoking before end of high school	15	4	5973	-0.102	0.100	16	-0.102	0.100	18	-0.102	0.308
Cannabis use before end of high school	15	1	270	0.017	0.104	18	0.017	0.104	18	0.017	0.868

Meta-analysis is a statistical method to combine the results from separate studies on a program, policy, or topic in order to estimate its effect on an outcome. WSIPP systematically evaluates all credible evaluations we can locate on each topic. The outcomes measured are the types of program impacts that were measured in the research literature (for example, crime or educational attainment). Treatment N represents the total number of individuals or units in the treatment group across the included studies.

An effect size (ES) is a standard metric that summarizes the degree to which a program or policy affects a measured outcome. If the effect size is positive, the outcome increases. If the effect size is negative, the outcome decreases.

Adjusted effect sizes are used to calculate the benefits from our benefit cost model. WSIPP may adjust effect sizes based on methodological characteristics of the study. For example, we may adjust effect sizes when a study has a weak research design or when the program developer is involved in the research. The magnitude of these adjustments varies depending on the topic area.

WSIPP may also adjust the second ES measurement. Research shows the magnitude of some effect sizes decrease over time. For those effect sizes, we estimate outcome-based adjustments which we apply between the first time ES is estimated and the second time ES is estimated. We also report the unadjusted effect size to show the effect sizes before any adjustments have been made. More details about these adjustments can be found in our Technical Documentation.

	Datallad Marack	D 6!1 F -	tim star Day D						
Detailed Monetary Benefit Estimates Per Participant									
Affected outcome:	Resulting benefits: <sup>1</sup>	Benefits accrue to:							
		Taxpayers	Participants	Others <sup>2</sup>	Indirect <sup>3</sup>	Total			
Cannabis use before end of high school	Criminal justice system	(\$18)	\$0	(\$45)	(\$9)	(\$72)			
Smoking before end of high school	Health care associated with smoking	\$212	\$60	\$219	\$106	\$597			
Alcohol use before end of high school	Labor market earnings associated with alcohol abuse or dependence	\$611	\$1,439	\$0	<b>\$</b> 0	\$2,050			
Alcohol use before end of high school	Property loss associated with alcohol abuse or dependence	\$0	\$2	\$3	\$0	\$5			
Cannabis use before end of high school	Labor market earnings associated with cannabis abuse or dependence	(\$91)	(\$215)	\$0	<b>\$</b> 0	(\$306)			
Cannabis use before end of high school	Health care associated with cannabis abuse or dependence	(\$11)	(\$2)	(\$12)	(\$5)	(\$30)			
Smoking before end of high school	Mortality associated with smoking	\$2	\$4	\$0	\$73	\$79			
Program cost	Adjustment for deadweight cost of program	\$0	\$0	\$0	(\$26)	\$88			
Totals		\$737	\$1,288	\$246	\$139	\$2,411			

<sup>&</sup>lt;sup>1</sup>In addition to the outcomes measured in the meta-analysis table, WSIPP measures benefits and costs estimated from other outcomes associated with those reported in the evaluation literature. For example, empirical research demonstrates that high school graduation leads to reduced crime. These associated measures provide a more complete picture of the detailed costs and benefits of the program.

<sup>&</sup>lt;sup>2</sup>"Others" includes benefits to people other than taxpayers and participants. Depending on the program, it could include reductions in crime victimization, the economic benefits from a more educated workforce, and the benefits from employer-paid health insurance.

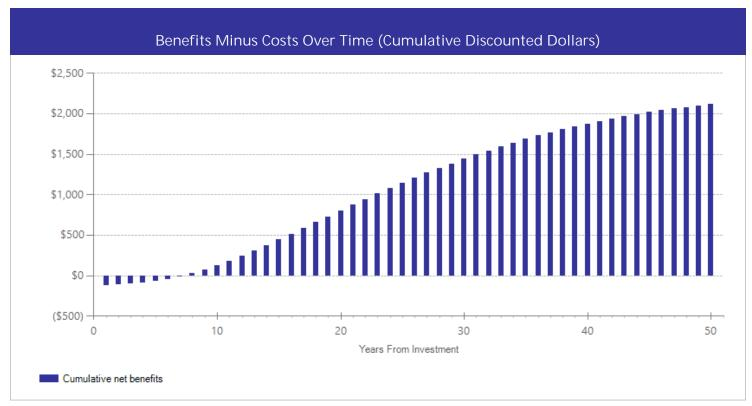
<sup>&</sup>lt;sup>3</sup>"Indirect benefits" includes estimates of the net changes in the value of a statistical life and net changes in the deadweight costs of taxation.

#### Detailed Annual Cost Estimates Per Participant

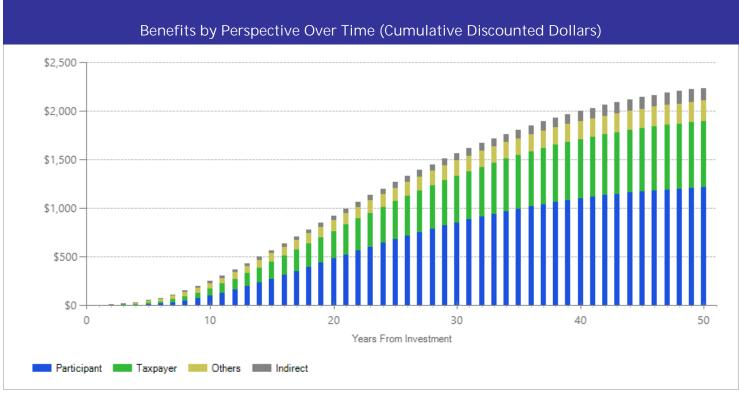
	Annual cost	Year dollars	Summary	
Program costs	\$68	2012	Present value of net program costs (in 2022 dollars)	(\$84)
Comparison costs	\$0	2012	Cost range (+ or -)	10%

These programs typically last less than one year. Costs were based on cost information for tobacco cessation website development as reported in Graham, A.L., Chang, Y., Fang, Y., Cobb, N.K., Tinkelman, D.S., Niaura, R.S., Abrams, D. & Mandelblatt, J.S. (2012). Cost-effectiveness of internet and telephone treatment for smoking cessation: an economic evaluation of the IQUITT study. *Tobacco control*.

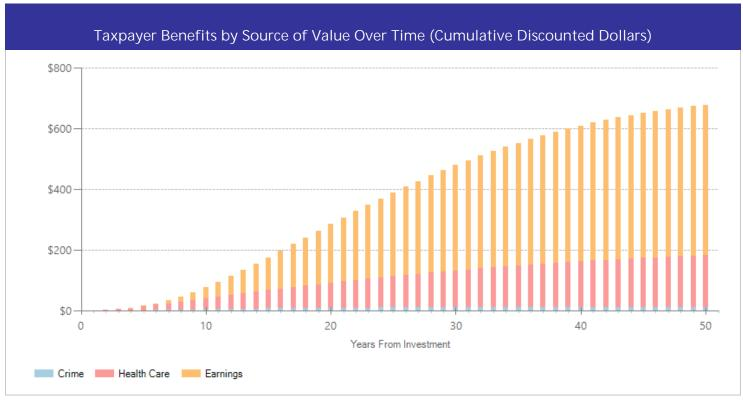
The figures shown are estimates of the costs to implement programs in Washington. The comparison group costs reflect either no treatment or treatment as usual, depending on how effect sizes were calculated in the meta-analysis. The cost range reported above reflects potential variation or uncertainty in the cost estimate; more detail can be found in our Technical Documentation.



The graph above illustrates the estimated cumulative net benefits per-participant for the first fifty years beyond the initial investment in the program. We present these cash flows in discounted dollars. If the dollars are negative (bars below \$0 line), the cumulative benefits do not outweigh the cost of the program up to that point in time. The program breaks even when the dollars reach \$0. At this point, the total benefits to participants, taxpayers, and others, are equal to the cost of the program. If the dollars are above \$0, the benefits of the program exceed the initial investment.



The graph above illustrates the breakdown of the estimated cumulative benefits (not including program costs) per-participant for the first fifty years beyond the initial investment in the program. These cash flows provide a breakdown of the classification of dollars over time into four perspectives: taxpayer, participant, others, and indirect. "Taxpayers" includes expected savings to government and expected increases in tax revenue. "Participants" includes expected increases in earnings and expenditures for items such as health care and college tuition. "Others" includes benefits to people other than taxpayers and participants. Depending on the program, it could include reductions in crime victimization, the economic benefits from a more educated workforce, and the benefits from employer-paid health insurance. "Indirect benefits" includes estimates of the changes in the value of a statistical life and changes in the deadweight costs of taxation. If a section of the bar is below the \$0 line, the program is creating a negative benefit, meaning a loss of value from that perspective.



The graph above focuses on the subset of estimated cumulative benefits that accrue to taxpayers. The cash flows are divided into the source of the value.

### Citations Used in the Meta-Analysis

- Aveyard, P., Cheng, K.K., Almond, J., Sherratt, E., Lancashire, R., Lawrence, T., Griffin, C., Evans, O. (1999). Cluster randomised controlled trial of expert system based on the transtheoretical ("stages of change") model for smoking prevention and cessation in schools. *British Medical Journal*, *319*(7215), 948-952
- Hollis, J.F., Polen, M.R., Whitlock, E.P., et al. (2005). Teen reach: outcomes from a randomized, controlled trial of a tobacco reduction program for teens seen in primary medical care. *Pediatrics*, 115(4), 981-989.
- Prokhorov, A., Kelder, S., Shegog, R., Murray, N., Peters, R., Agurcia-Parker, C., Cinciripini, P., ... Marani, S. (2008). Impact of A Smoking Prevention Interactive Experience (ASPIRE), an interactive, multimedia smoking prevention and cessation curriculum for culturally diverse high-school students. *Nicotine & Tobacco Research*, 10(9), 1477-1485.
- Schinke, S.P., Schwinn, T.M., & Fang, L. (2010). Longitudinal outcomes of an alcohol abuse prevention program for urban adolescents. *The Journal of Adolescent Health*, 46(5), 451-457.

For further information, contact: (360) 664-9800, institute@wsipp.wa.gov

Printed on 03-22-2024



### Washington State Institute for Public Policy

The Washington State Legislature created the Washington State Institute for Public Policy in 1983. A Board of Directors-representing the legislature, the governor, and public universities-governs WSIPP and guides the development of all activities. WSIPP's mission is to carry out practical research, at legislative direction, on issues of importance to Washington State.